



Sturdilite® E-DC Series

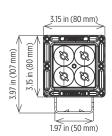
Low-voltage LED Floodlight

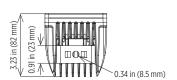


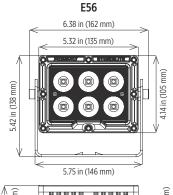
Durable, economic line of LED fixtures
Lightweight, compact design ideal for use on mobile equipment
Spot and flood optics minimize glare and provide precise optical control
LED technology increases efficiency, eliminates maintenance and supports green initiatives

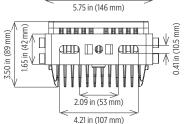
Dimensions

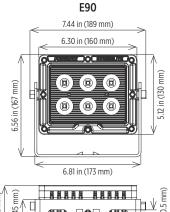
E15 & E36

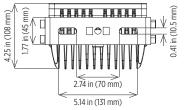














Sturdilite® E-DC Series

Low-voltage LED Floodlight





Specifications

Construction	Die cast aluminum housing
Finish	Black powder coat
Hardware	Stainless steel
Lens	Impact-resistant polymer Spot (SP) and flood (FL) optics Precise optical control minimizes glare
Light source	Cree light emitting diodes (LED) 15W (E15), 24W (E36), 56W (E56) or 90W (E90) Effective lumens: up to 880 lumens (15W), up to 1800 lumens (24W), 4500 lumens (56W) and 7100 lumens (90W) CCT 6000K 50,000 hour rated life
Power source	12-48V DC 10.00 inch cord with Deutsch connector Over-voltage , over-temperature and reverse polarity protection
Wiring	Stranded wires
Ambient operating temperature	-40°C to +65°C Light output regulation in high ambient temperature environments protects the life of the LEDs
Shock	65G along 3 axes
Vibration	5 Grms, 100-2200Hz along 3 axes
Salt spray	Tested to ASTM B117 for 1000 hours
Aiming	90° aiming capability
Mounting	Stainless steel harp
Weight	E15 fixture: 1.3 lb (0.6 kg)
Case size	E15: 17.32 in x 10.04 in x 10.04 in (440 mm x 255 mm x 255 mm) E36: 17.32 in x 10.04 in x 10.04 in (440 mm x 255 mm x 255 mm) E56: 20.47 in x 7.87 in x 9.84 in (520 mm x 200 mm x 250 mm) E90: 27.95 in x 17.32 in x 6.69 in (710 mm x 440 mm x 170 mm)
Warranty	3 years

For IES files, see website or contact factory

Certifications

CE IP69K



Sturdilite® E-DC Series

Low-voltage LED Floodlight



Ordering Information

Example: E-36-SP

Fixture	Wattage	Optic
Е	15	SP1
	36	FL
	56	
	90	

Wattage		Optic	
15	15W, up to 880 effective lumens	SP1	Spot (SP)
36	24W, up to 1800 effective lumens	FL	Flood (FL)
56	56W, up to 4500 effective lumens		,
90	90W, up to 7100 effective lumens		

Notes

1 Not available on E15 fixture

Special Projects: We may be able to accommodate your special projects, so please don't hesitate to ask about additional options. Minimum order quantities and/or extended lead times will apply. Contact your Phoenix representative with specific inquiries.



Sturdilite® E90 on a haul truck

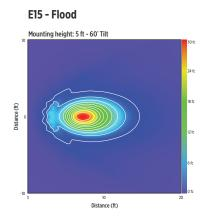


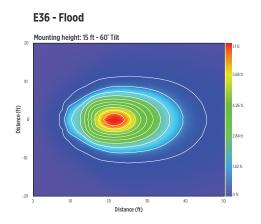
Low-voltage LED Floodlight

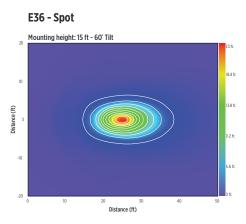


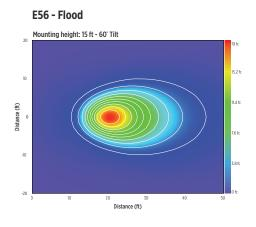


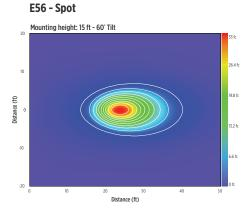
Isolux Charts

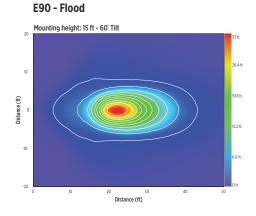


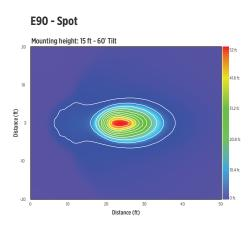












Cover photo: Sturdilite® E56 fixtures installed on a dozer

Product design and specifications are subject to change without notice. The most current version of this specification sheet can be found on our website: www.phoenixlighting.com.